Clock Synchronization

Part 2, Chapter 5



Roger Wattenhofer



Clock Synchronization



Overview

- Motivation
- Real World Clock Sources, Hardware and Applications
- Clock Synchronization in Distributed Systems
- Theory of Clock Synchronization
- Protocol: PulseSync

Motivation

- Logical Time ("happened-before")
 - Determine the order of events in a distributed system
 - Synchronize resources

Physical Time

- Timestamp events (email, sensor data, file access times etc.)
- Synchronize audio and video streams
- Measure signal propagation delays (Localization)
- Wireless (TDMA, duty cycling)
- Digital control systems (ESP, airplane autopilot etc.)







Properties of Clock Synchronization Algorithms

- External vs. internal synchronization
 - External sync: Nodes synchronize with an external clock source (UTC)
 - Internal sync: Nodes synchronize to a common time
 - to a leader, to an averaged time, ...
- One-shot vs. continuous synchronization
 - Periodic synchronization required to compensate clock drift
- Online vs. offline time information
 - Offline: Can reconstruct time of an event when needed
- Global vs. local synchronization (explained later)
- Accuracy vs. convergence time, Byzantine nodes, ...



World Time (UTC)

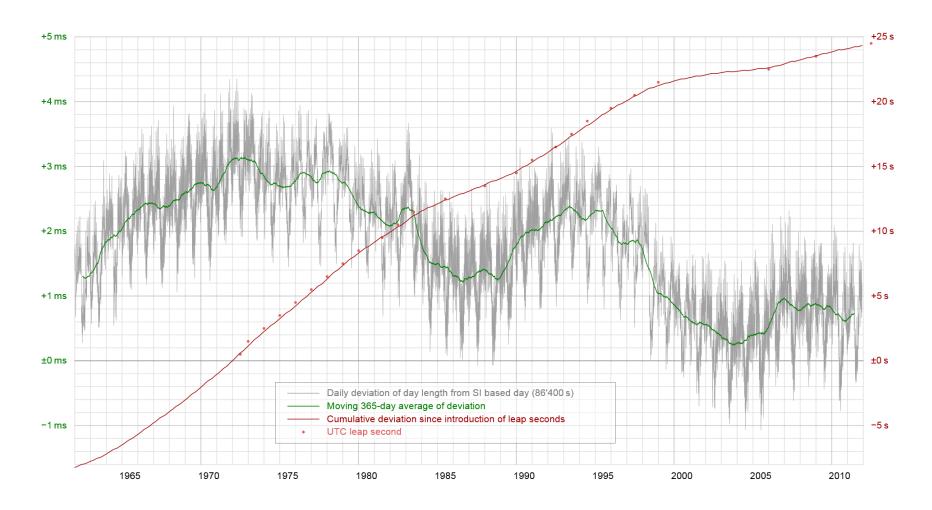
Atomic Clock

- UTC: Coordinated Universal Time
- SI definition 1s := 9192631770 oscillation cycles of the caesium-133 atom
- Clocks excite these atoms to oscillate and count the cycles
- Almost no drift (about 1s in 10 Million years)
- Getting smaller and more energy efficient!





Atomic Clocks vs. Length of a Day



Access to UTC

Radio Clock Signal

- Clock signal from a reference source (atomic clock) is transmitted over a long wave radio signal
- DCF77 station near Frankfurt,
 Germany transmits at 77.5 kHz with a transmission range of up to 2000 km
- Accuracy limited by the propagation delay of the signal, Frankfurt-Zurich is about 1ms
- Special antenna/receiver hardware required



What is UTC, really?

- International Atomic Time (TAI)
 - About 200 atomic clocks
 - About 50 national laboratories
 - Reduce clock skew by comparing and averaging
 - UTC = TAI + UTC leap seconds (irregular rotation of earth)

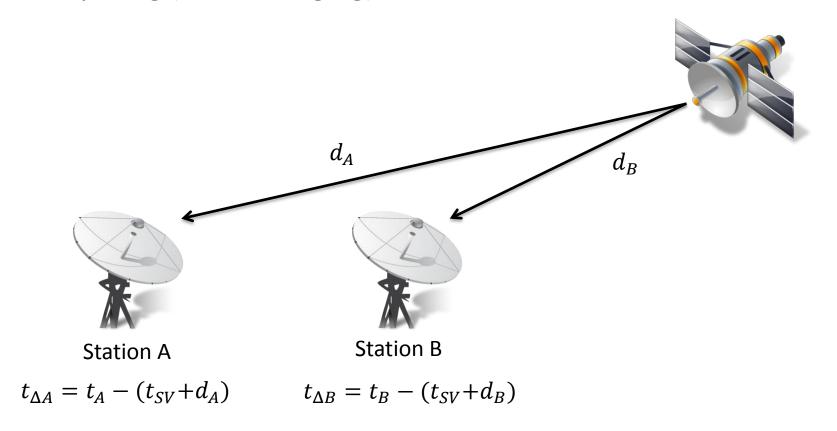


GPS

- USNO Time
- USNO vs. TAI difference is a few nanoseconds



Comparing (and Averaging)



$$t_{\Delta} = t_{\Delta B} - t_{\Delta A} = t_B - (t_{SV} + d_B) - t_A + (t_{SV} + d_A) = t_B - t_A + d_A - d_B$$

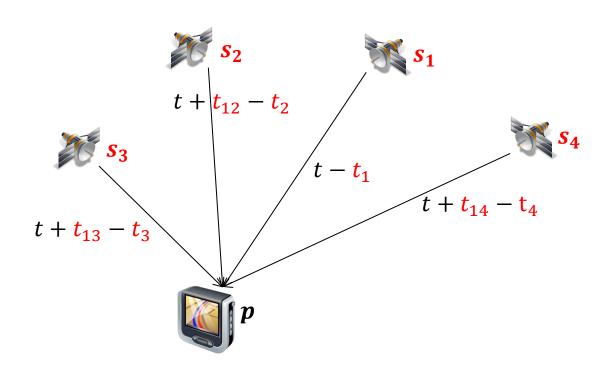
Global Positioning System (GPS)

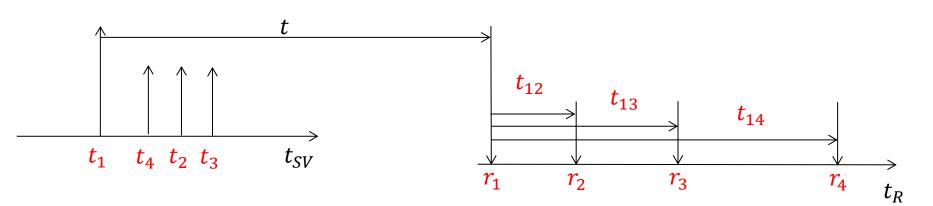
- Satellites continuously transmit own position and time code
- Line of sight between satellite and receiver required
- Special antenna/receiver hardware required
- Time of flight of GPS signals varies between 64 and 89ms
- Positioning in space and time!
- What is more accurate, GPS or Radio Clock Signal?



GPS Localization

Assuming that time of GPS satellites is correctly synchronized...





GPS Localization

c = speed of light

$$\left\| \frac{s_{1} - p}{c} \right\| = t - t_{1}$$

$$\left\| \frac{s_{2} - p}{c} \right\| = t + t_{12} - t_{2}$$

$$\left\| \frac{s_{3} - p}{c} \right\| = t + t_{13} - t_{3}$$

$$\vdots$$

$$\left\| \frac{s_{n} - p}{c} \right\| = t + t_{1n} - t_{n}$$

$$t + t_{12} - t_{2}$$

$$t + t_{11} - t_{2}$$

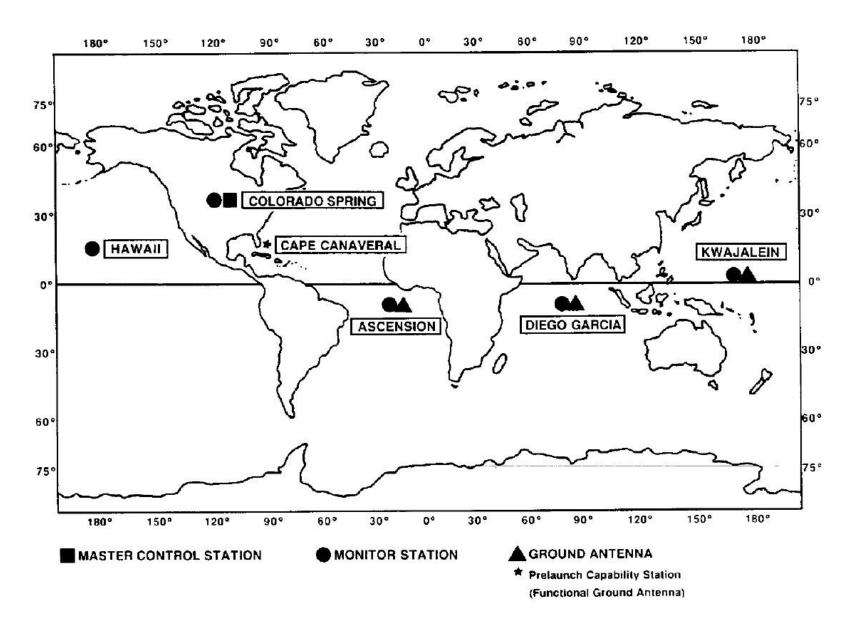
$$t + t_{12} - t_{2}$$

$$t + t_{13} - t_{3}$$

$$\vdots$$

Find least squares solution in t and p


Keeping GPS Satellites synchronized



Alternative (Silly) Clock Sources

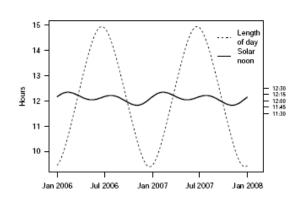
AC power lines

- Use the magnetic field radiating from electric AC power lines
- AC power line oscillations are extremely stable (drift about 10 ppm, ppm = parts per million)
- Power efficient, consumes only 58 μW
- Single communication round required to correct phase offset after initialization



Sunlight

- Using a light sensor to measure the length of a day
- Offline algorithm for reconstructing global timestamps by correlating annual solar patterns (no communication required)




Clock Devices in Computers

- Real Time Clock (IBM PC)
 - Battery backed up
 - 32.768 kHz oscillator + Counter
 - Get value via interrupt system



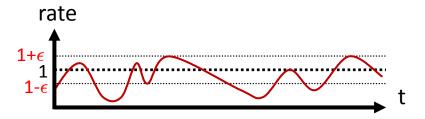
- Oscillator: 10 Mhz ... 100 Mhz
- Up to 10 ns resolution!
- Schedule threads
- Smooth media playback
- Usually inside Southbridge



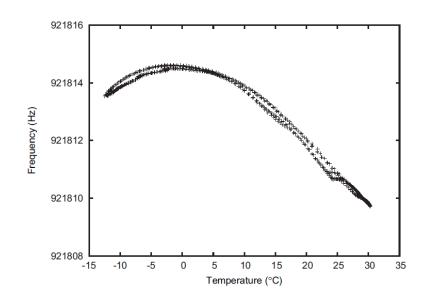


Clock Drift

 Clock drift: random deviation from the nominal rate dependent on power supply, temperature, etc.

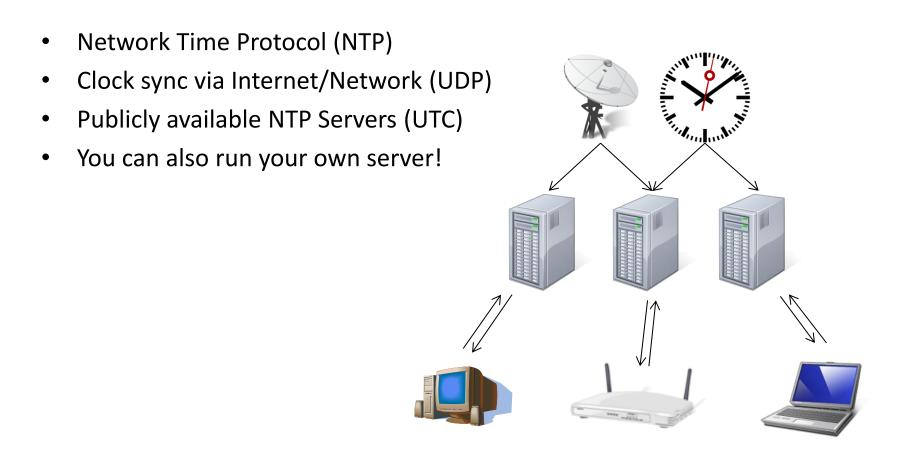


E.g. TinyNodes have a maximum drift of 30-50 ppm (parts per million)



This is a drift of up to 50µs per second or 0.18s per hour

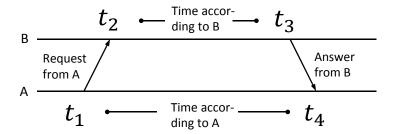
Clock Synchronization in Computer Networks



Packet delay is estimated to reduce clock skew

Propagation Delay Estimation (NTP)

Measuring the Round-Trip Time (RTT)



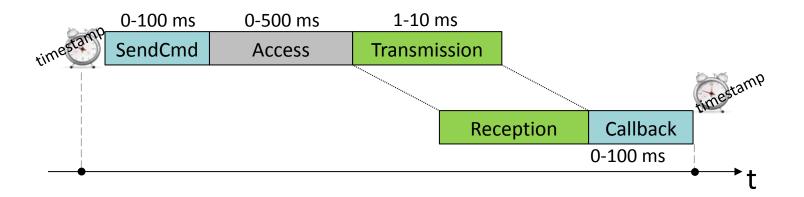
• Propagation delay δ and clock skew Θ can be calculated

$$\delta = \frac{(t_4 - t_1) - (t_3 - t_2)}{2}$$

$$\Theta = \frac{(t_2 - (t_1 + \delta)) - (t_4 - (t_3 + \delta))}{2} = \frac{(t_2 - t_1) + (t_3 - t_4)}{2}$$

Messages Experience Jitter in the Delay

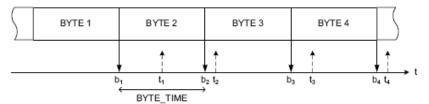
Problem: Jitter in the message delay
 Various sources of errors (deterministic and non-deterministic)




- Solution: Timestamping packets at the MAC layer
 - → Jitter in the message delay is reduced to a few clock ticks

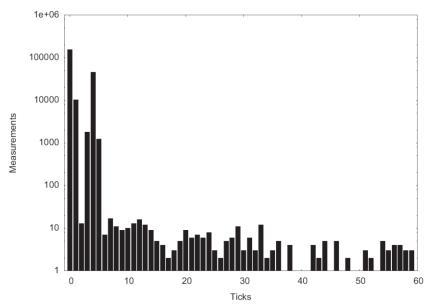
Jitter Measurements

- Different radio chips use different paradigms
 - Left is a CC1000 radio chip which generates an interrupt with each byte.
 - Right is a CC2420 radio chip that generates a single interrupt for the packet after the start frame delimiter is received.





- In wireless networks propagation can be ignored ($<1\mu$ s for 300m).
- Still there is quite some variance in transmission delay because of latencies in interrupt handling (picture right).

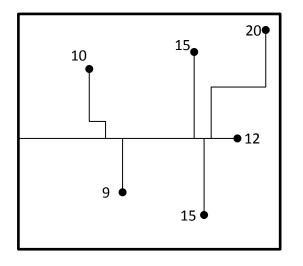


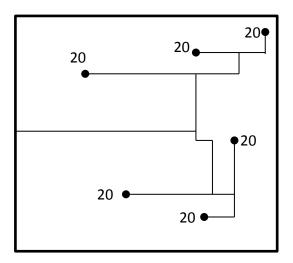
Clock Synchronization in Computer Networks (PTP)

- Precision Time Protocol (PTP) is very similar to NTP
- Commodity network adapters/routers/switches can assist in time sync by timestamping PTP packets at the MAC layer
- Packet delay is only estimated on request
- Synchronization through one packet from server to clients!
- Some newer hardware (1G Intel cards, 82580) can timestamp any packet at the MAC layer
- Achieving skew of about 1 microsecond

Hardware Clock Distribution

Synchronous digital circuits require all components to act in sync

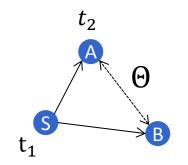




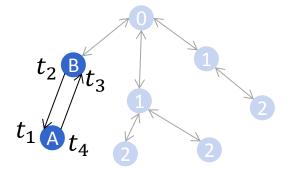
- The bigger the clock skew, the longer the clock period
- The clock signal that governs this rhythm needs to be distributed to all components such that skew and wire length is minimized
- Optimize routing, insert buffers (also to improve signal)

Clock Synchronization Tricks in Wireless Networks

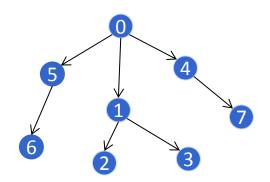
- Reference Broadcast Synchronization (RBS) ←→
 Synchronizing atomic clocks
 - Sender synchronizes set of clocks



- Time-sync Protocol for Sensor Networks (TPSN) ← →
 Network Time Protocol
 - Estimating round trip time to sync more accurately

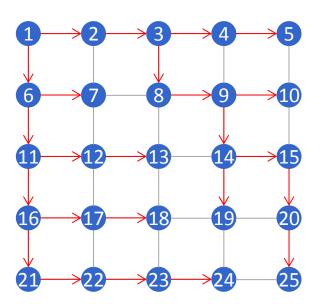


- Flooding Time Synchronization Protocol
 (FTSP) ← → Precision Time Protocol
 - Timestamp packets at the MAC Layer to improve accuracy



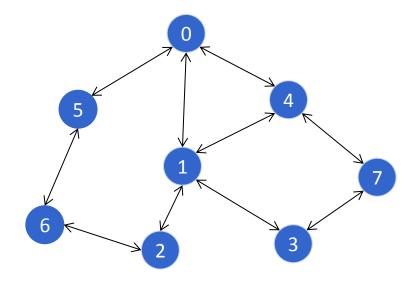
Best tree for tree-based clock synchronization?

- Finding a good tree for clock synchronization is a tough problem
 - Spanning tree with small (maximum or average) stretch.
- Example: Grid network, with $n = m^2$ nodes.
- No matter what tree you use, the maximum stretch of the spanning tree will always be at least m (just try on the grid).
- In general, finding the minimum max stretch spanning tree is a hard problem, however approximation algorithms exist.



Clock Synchronization Tricks (GTSP)

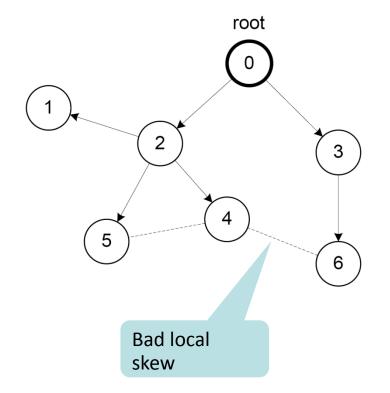
- Synchronize with all neighboring nodes
 - Broadcast periodic time beacons, e.g., every 30 s
 - No reference node necessary
- How to synchronize clocks without having a leader?
 - Follow the node with the fastest/slowest clock?
 - Idea: Go to the average clock value/rate of all neighbors (including node itself)

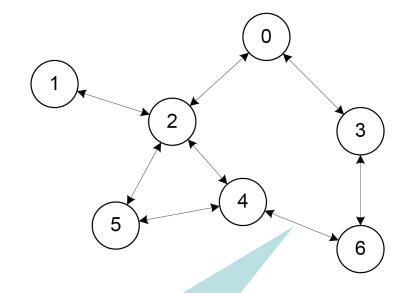


Variants of Clock Synchronization Algorithms

Tree-like Algorithms e.g. FTSP

Distributed Algorithms e.g. GTSP

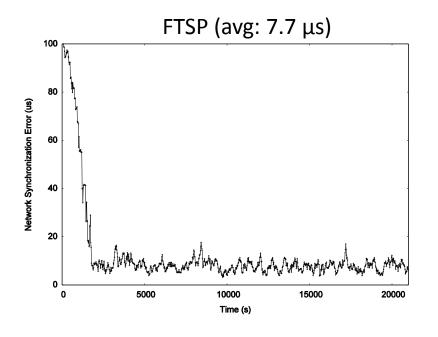


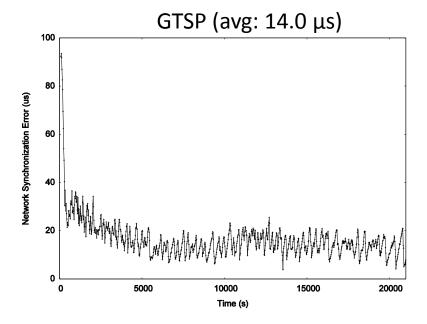


All nodes consistently average errors to *all* neigbhors

FTSP vs. GTSP: Global Skew

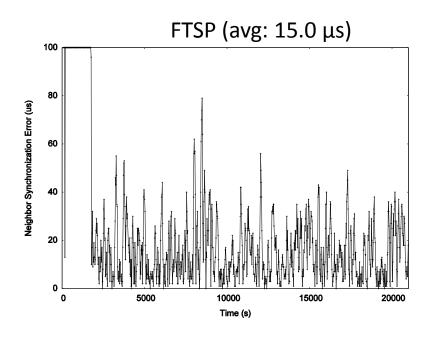
- Network synchronization error (global skew)
 - Pair-wise synchronization error between any two nodes in the network

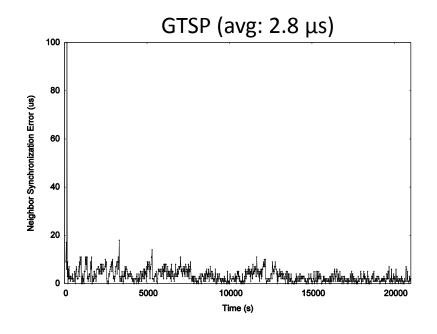




FTSP vs. GTSP: Local Skew

- Neighbor Synchronization error (local skew)
 - Pair-wise synchronization error between neighboring nodes
- Synchronization error between two direct neighbors:





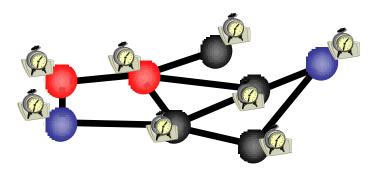
Global vs. Local Time Synchronization

Common time is essential for many applications: Global Assigning a timestamp to a globally sensed event (e.g. earthquake) Precise event localization (e.g. shooter detection, multiplayer games) Local Local TDMA-based MAC layer in wireless networks Coordination of wake-up and sleeping times (energy efficiency) Local

Theory of Clock Synchronization

- Given a communication network
 - 1. Each node equipped with hardware clock with drift
 - 2. Message delays with jitter

worst-case (but constant)



- Goal: Synchronize Clocks ("Logical Clocks")
 - Both global and local synchronization!

Time Must Behave!

Time (logical clocks) should not be allowed to stand still or jump





- Let's be more careful (and ambitious):
- Logical clocks should always move forward
 - Sometimes faster, sometimes slower is OK.
 - But there should be a minimum and a maximum speed.
 - As close to correct time as possible!

Formal Model

• Hardware clock $H_{\nu}(t) = \int_{[0,t]} h_{\nu}(\tau) d\tau$ with clock rate $h_{\nu}(t) \in [1-\epsilon, 1+\epsilon]$

Clock drift ϵ is typically small, e.g. $\epsilon \approx 10^{-4}$ for a cheap quartz oscillator

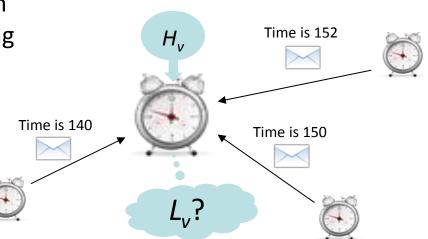
• Logical clock $L_{\nu}(\cdot)$ which increases at rate at least 1 and at most β

Logical clocks with rate less than 1 behave differently ("synchronizer")

Message delays ∈ [0,1]

Neglect fixed share of delay, normalize jitter

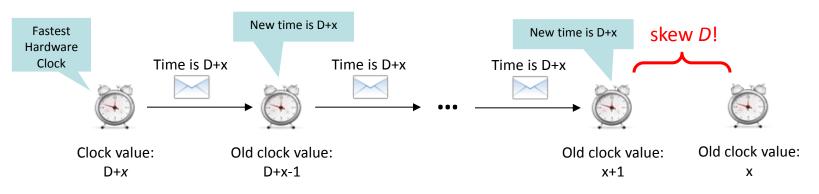
 Employ a synchronization algorithm to update the logical clock according to hardware clock and messages from neighbors



Synchronization Algorithms: An Example ("Amax")

 Question: How to update the logical clock based on the messages from the neighbors? Allow $\beta = \infty$

- Idea: Minimizing the skew to the fastest neighbor
 - Set the clock to the maximum clock value received from any neighbor (if larger than local clock value)
 - forward new values immediately
- Optimum global skew of about D
- Poor local property
 - First all messages take 1 time unit...
 - ...then we have a fast message!



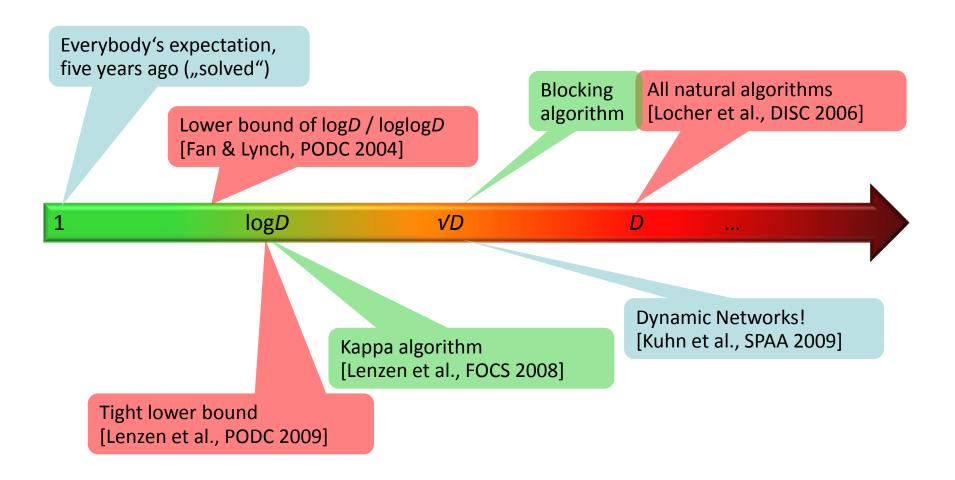
Synchronization Algorithms: A^{max}

- The problem of A^{max} is that the clock is always increased to the maximum value
- Idea: Allow a constant slack γ between the maximum neighbor clock value and the own clock value
- The algorithm A^{max} sets the local clock value $L_i(t)$ to $L_{i(t)} \coloneqq \max(L_i(t), \max_{j \in N_i} L_j(t) \gamma)$

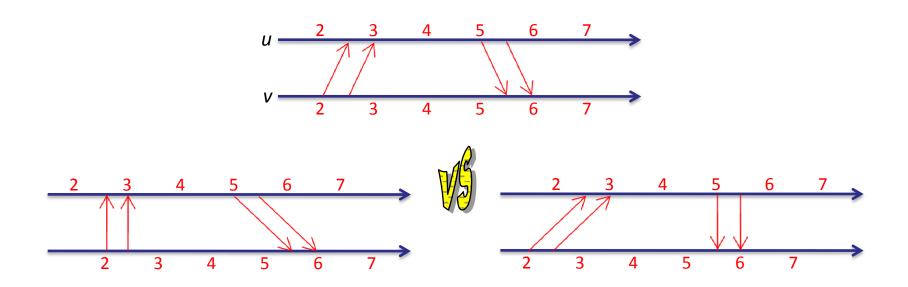
 \rightarrow Worst-case clock skew between two neighboring nodes is still $\Theta(D)$ independent of the choice of γ !

- How can we do better?
 - Adjust logical clock speeds to catch up with fastest node (i.e. no jump)?
 - Idea: Take the clock of all neighbors into account by choosing the average value?

Local Skew: Overview of Results

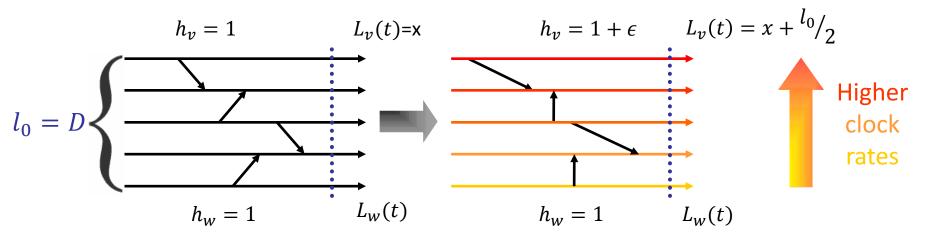


Enforcing Clock Skew



- Messages between two neighboring nodes may be fast in one direction and slow in the other, or vice versa.
- A constant skew between neighbors may be "hidden".
- In a path, the global skew may be in the order of D/2.

Local Skew: Lower Bound



- Add $l_0/2$ skew in $l_0/2\epsilon$ time, messing with clock rates and messages
- Afterwards: Continue execution for $\frac{l_0}{4(\beta-1)}$ time (all $h_x=1$)
 - \rightarrow Skew reduces by at most $\frac{l_0}{4} \rightarrow$ at least $\frac{l_0}{4}$ skew remains
 - \rightarrow Consider a subpath of length $l_1 = l_0 \cdot \epsilon_{2(\beta-1)}$ with at least $l_1/4$ skew
 - \rightarrow Add $l_1/2$ skew in $l_1/2\epsilon = l_0/4(\beta-1)$ time \rightarrow at least $3/4 \cdot l_1$ skew in subpath
- Repeat this trick (+½,-¼,+½,-¼,...) $\log_{2(\beta-1)/\epsilon} D$ times

Theorem: $\Omega(\log_{\beta-1/\epsilon} D)$ skew between neighbors

Local Skew: Upper Bound

- Surprisingly, up to small constants, the $\Omega(\log_{(\beta-1)/\epsilon}D)$ lower bound can be matched with clock rates $\in [1,\beta]$ (tough part, not included)
- We get the following picture [Lenzen et al., PODC 2009]:

max rate eta	1+ ϵ	$1+\Theta(\epsilon)$	1+V ϵ	2	large
local skew	∞	$\Theta(\log D)$	$\Theta(\log_{1/\epsilon}D)$	$\Theta(\log_{1/\epsilon}D)$	$\Theta(\log_{1/\epsilon} D)$

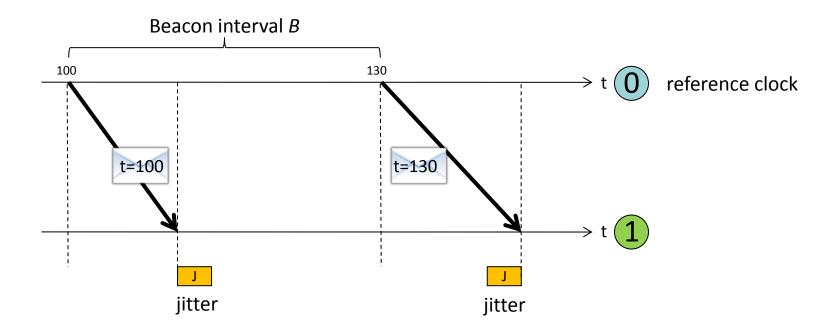
We can have both smooth and accurate clocks!

... because too large clock rates will amplify the clock drift ϵ .

• In practice, we usually have $1/\epsilon \approx 10^4 > D$. In other words, our initial intuition of a constant local skew was not entirely wrong! \odot

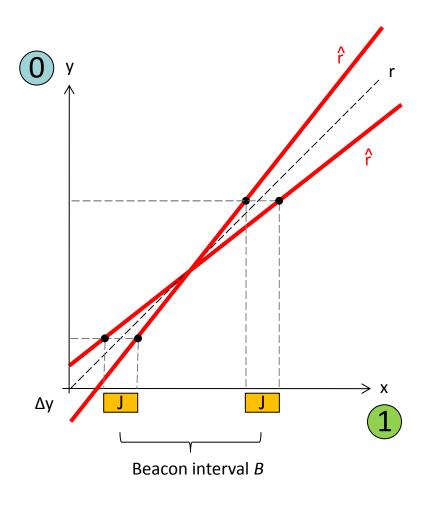
Back to Practice: Synchronizing Nodes

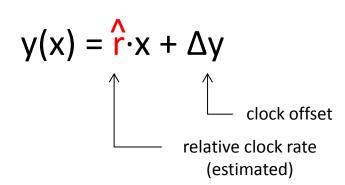
Sending periodic beacon messages to synchronize nodes



How accurately can we synchronize two nodes?

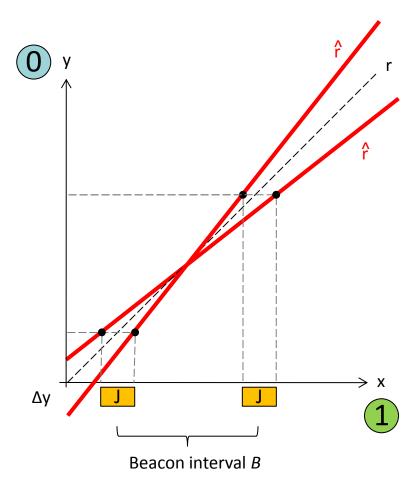
Message delay jitter affects clock synchronization quality





Clock Skew between two Nodes

Lower Bound on the clock skew between two neighbors



Error in the rate estimation:

- Jitter in the message delay
- Beacon interval
- Number of beacons k

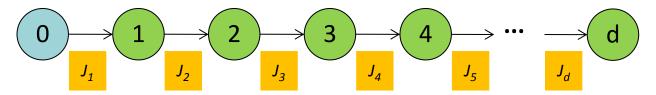
$$|\hat{r} - r| \sim \frac{J}{Bk\sqrt{k}}$$

Synchronization error:

$$|\hat{y} - y| \sim \frac{J}{\sqrt{k}}$$

Multi-hop Clock Synchronization

Nodes forward their current estimate of the reference clock
 Each synchronization beacon is affected by a random jitter J

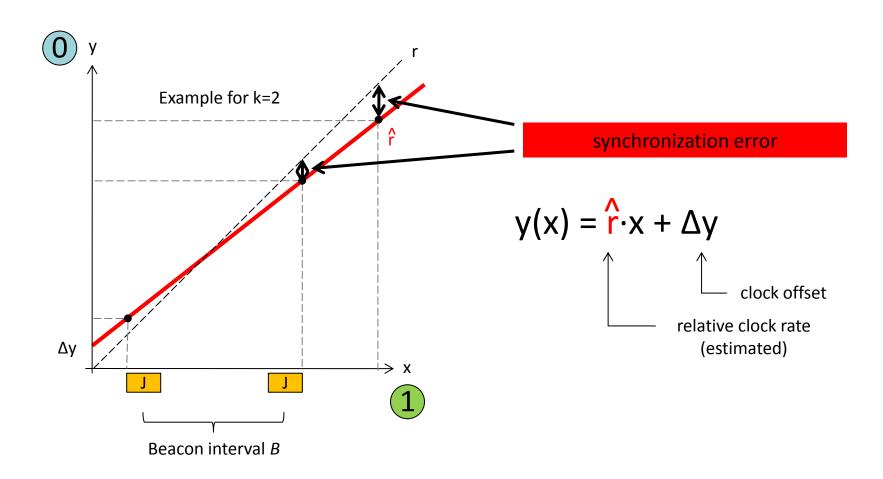


Sum of the jitter grows with the square-root of the distance $stddev(J_1 + J_2 + J_3 + J_4 + J_5 + ... J_d) = Vd \times stddev(J)$

Single-hop: Multi-hop:
$$|\hat{y}-y|\sim \frac{J}{\sqrt{k}} \qquad \qquad |\hat{y}-y|\sim \frac{J\sqrt{d}}{\sqrt{k}}$$

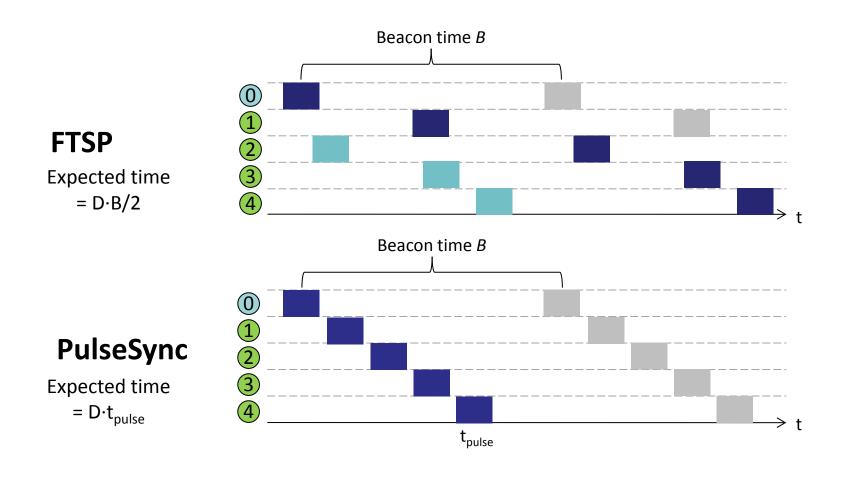
Linear Regression (e.g. FTSP)

FTSP uses linear regression to compensate for clock drift
 Jitter is amplified before it is sent to the next hop



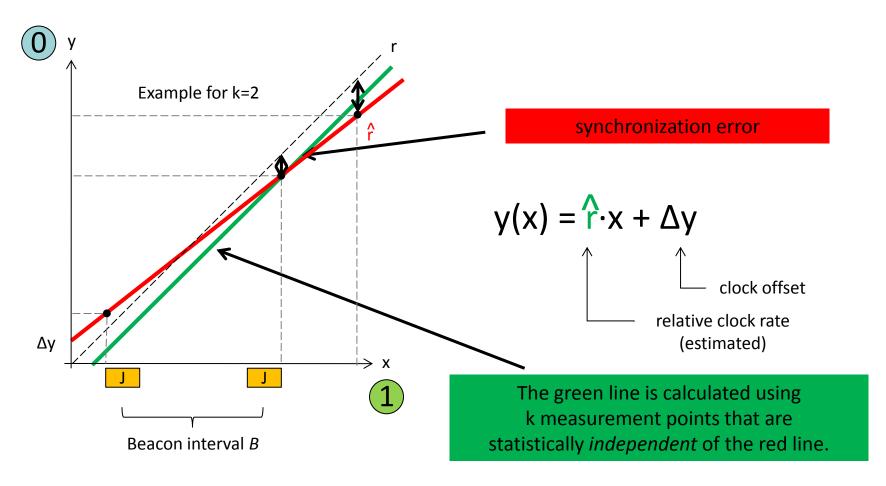
The PulseSync Protocol

- Send fast synchronization pulses through the network
 - Speed-up the initialization phase
 - Faster adaptation to changes in temperature or network topology



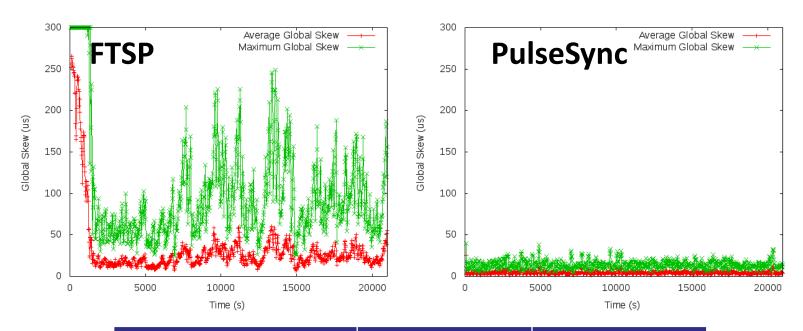
The PulseSync Protocol (2)

- Remove self-amplification of synchronization error
 - Fast flooding cannot completely eliminate amplification



FTSP vs. PulseSync

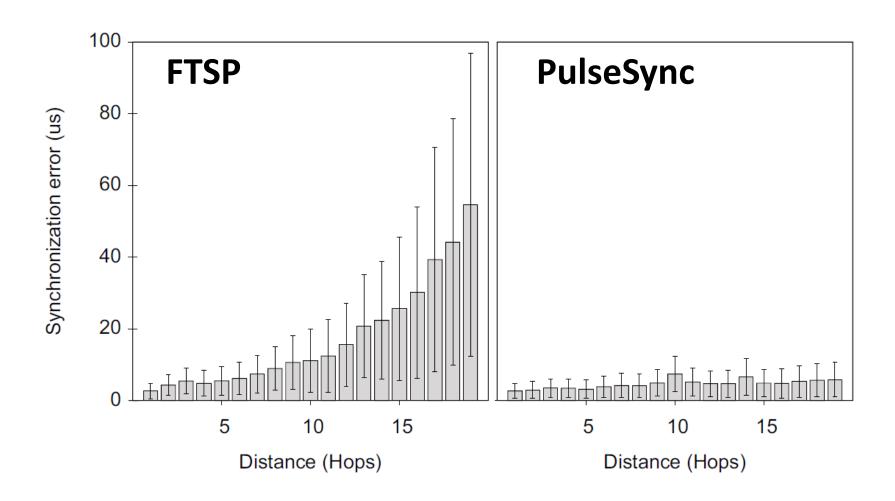
- Global Clock Skew
 - Maximum synchronization error between any two nodes



Synchronization Error	FTSP	PulseSync
Average (t>2000s)	23.96 μs	4.44 μs
Maximum (t>2000s)	249 μs	38 μs

FTSP vs. PulseSync

Sychnronization Error vs. distance from root node



Credits

- Approximation algorithms for minimum max stretch spanning tree, e.g. Emek and Peleg, 2004.
- More credits to come

That's all!

Questions & Comments?



Roger Wattenhofer